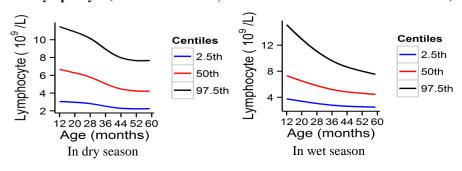
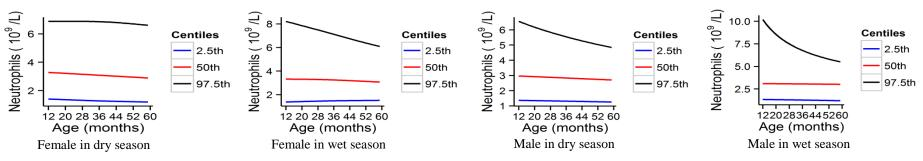


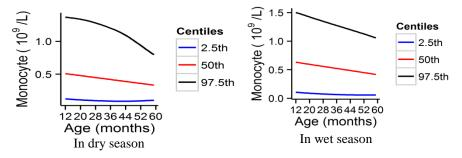
B. Lymphocyte (red curve: median, blue curve: 2.5th and black curve: 97.5th)



D. Neutrophils (red curve: median, blue curve: 2.5th and black curve: 97.5th)



C. Monocyte (red curve: median, blue curve: 2.5th and black curve: 97.5th)



A. WBC (red curve: median, blue curve: 2.5th and black curve: 97.5th)

E. Eosinophils (red curve: median, blue curve: 2.5th and black curve: 97.5th, all seasons and gender)

F. Haemoglobin (red curve: median, blue curve: 2.5th and black curve: 97.5th)

12 20 28 36 44 52 60

Age (months)

In dry season

H. Sodium (red curve: median, blue curve: 2.5th and black curve: 97.5th)

Centiles

- 2.5th

50th

- 97.5th

Sodium (mmol/L)

12 20 28 36 44 52 60

Age (months)

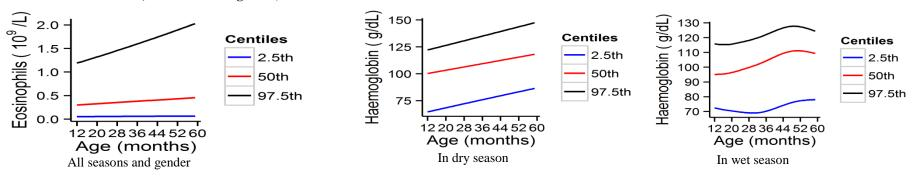
In wet season

Centiles

2.5th

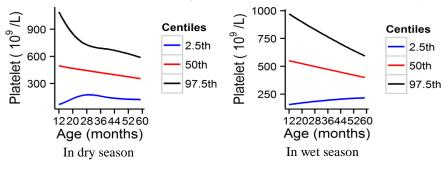
50th

- 97.5th

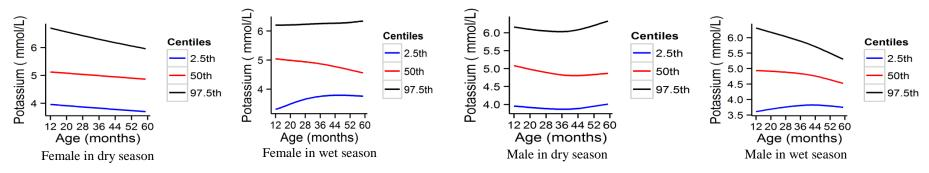


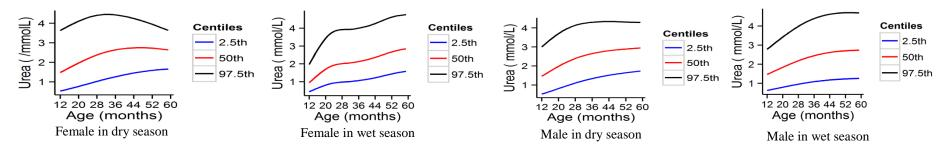
(T/loum (mmol/L) 140

G. Platelets (red curve: median, blue curve: 2.5th and black curve: 97.5th)



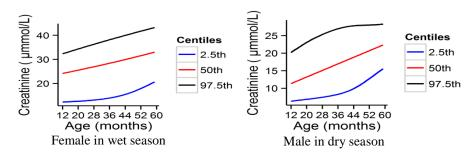
I. Potassium (red curve: median, blue curve: 2.5th and black curve: 97.5th)



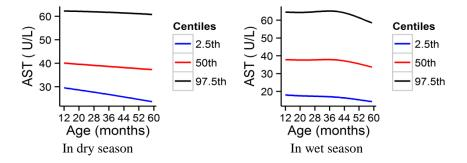


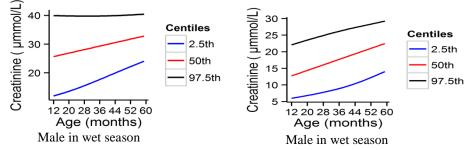
J. Urea (red curve: median, blue curve: 2.5th and black curve: 97.5th)

K. Creatinine (red curve: median, blue curve: 2.5th and black curve: 97.5th)

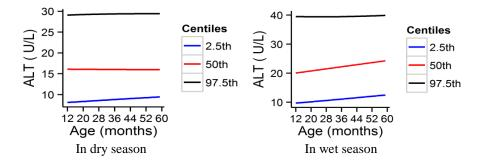


L. AST (red curve: median, blue curve: 2.5th and black curve: 97.5th)





M. ALT (red curve: median, blue curve: 2.5th and black curve: 97.5th)



N. Albumin (red curve: median, blue curve: 2.5th and black curve: 97.5th)

